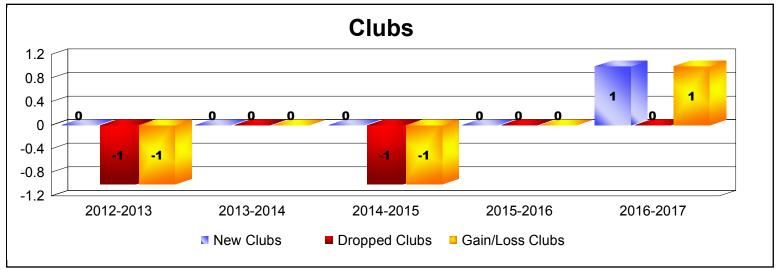
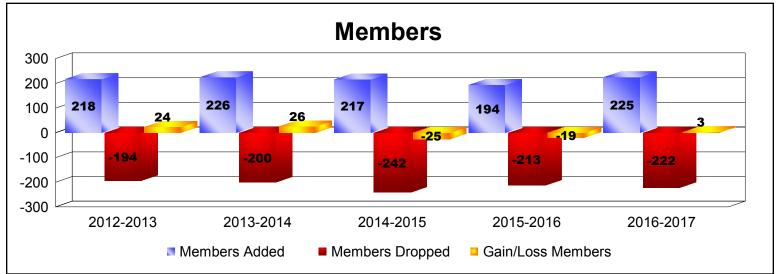
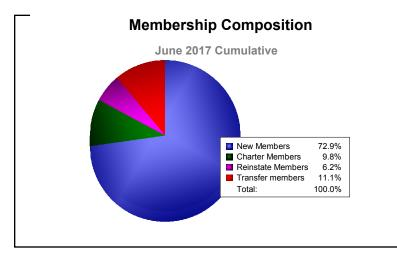
District N 2

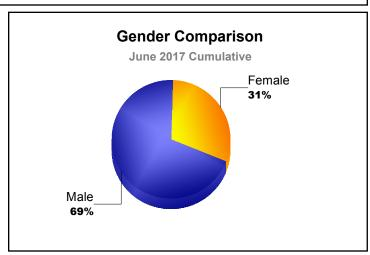
As of June 2017 Cumulative

Year	New Clubs	Dropped Clubs	Gain/ Loss Clubs	New Members	Charter Members	Reinstate Members	Transfer Members	Total Member Added	Total Members Dropped	Gain/ Loss Members
2012-2013	0	-1	-1	201	1	9	7	218	-194	24
2013-2014	0	0	0	206	3	5	12	226	-200	26
2014-2015	0	-1	-1	184	1	15	17	217	-242	-25
2015-2016	0	0	0	174	0	11	9	194	-213	-19
2016-2017	1	0	1	164	22	14	25	225	-222	3
Average	0	0	0	186	5	11	14	216	-214	2









MBR0065 Page 1 of 1 7/21/2017 12:51:00PM